


The Pennsylvania System of School Assessment

Science Item and Scoring Sampler



2016-2017 **Grade 4**

Pennsylvania Department of Education Bureau of Curriculum, Assessment and Instruction—September 2016

TABLE OF CONTENTS

INFORMATION ABOUT SCIENCE

Introduction	1
What Is Included	1
Purposes and Uses	1
Item Format and Scoring Guidelines	1
Testing Time and Mode of Testing Delivery for the PSSA	1
Item and Scoring Sampler Format	2
Science Test Directions	3
General Description of Scoring Guidelines for Science Open-Ended Items	4
Multiple-Choice Questions	5
Open-Ended Item	21
Item-Specific Scoring Guideline	22
Open-Ended Item	27
Item-Specific Scoring Guideline	28
Sample Item Summary	

INTRODUCTION

The Pennsylvania Department of Education provides districts and schools with tools to assist in delivering focused instructional programs aligned with the Pennsylvania Academic Standards. In addition to the Academic Standards, these tools include Assessment Anchor documents, assessment handbooks, and content-based item and scoring samplers. Each Item and Scoring Sampler is a useful tool for Pennsylvania educators in preparing local instructional programs and can also be useful in preparing students for the statewide assessment.

WHAT IS INCLUDED

This sampler contains test questions, or test "items," that have been written to align to the Assessment Anchors that are based on the Pennsylvania Academic Standards (PAS). The sample test questions model the types of items that will appear on an operational PSSA. Each sample test question has been through a rigorous review process to ensure alignment with the Assessment Anchors prior to being piloted in an embedded field test within a PSSA assessment and then used operationally on a PSSA assessment. Answer keys, scoring guidelines, and any related stimulus material are also included. Additionally, sample student responses are provided with each open-ended item to demonstrate the range of responses that students provided in response to these items.

PURPOSES AND USES

The items in this sampler may be used as models for creating assessment items at the classroom level, and they may also be copied and used as part of a local instructional program. Classroom teachers may find it beneficial to have students respond to the open-ended items in this sampler. Educators can then use the item's scoring guideline and sample responses as a basic guide to score the responses, either independently or together with colleagues within a school or district. The sampler also includes the *General Description of Scoring Guidelines for Science Open-Ended Items* used to develop the item-specific guidelines. The general description of scoring guidelines can be used if any additional item-specific scoring guidelines are created for use within local instructional programs. 1

ITEM FORMAT AND SCORING GUIDELINES

The multiple-choice (MC) questions have four answer choices. Each correct response to an MC question is worth one point.

Each open-ended (OE) item in science is scored using an item-specific scoring guideline based on a 0–2 point scale.

TESTING TIME AND MODE OF TESTING DELIVERY FOR THE PSSA

The PSSA is delivered in traditional paper-and-pencil format as well as in an online format. The estimated time to respond to a test question is the same for both methods of test delivery. During an official testing administration, students are given additional time as necessary to complete the test questions. The following table shows the estimated response time per item for each item type.

Science Item Type	МС	OE
Estimated Response Time (in minutes)	1	5

¹ The permission to copy and/or use these materials does not extend to commercial purposes.

ITEM AND SCORING SAMPLER FORMAT

This sampler includes the test directions and scoring guidelines that appear in the PSSA science assessments. Each sample multiple-choice question is followed by a table that includes the alignment, the answer key, the depth of knowledge (DOK) level, the percentage² of students who chose each answer option, and a brief answer option analysis or rationale. Each open-ended item is followed by a table that includes the item alignment, DOK, and mean student score. Additionally, each of the included item-specific scoring guidelines is combined with sample student responses representing each score point to form a practical, item-specific scoring guide. The *General Description of Scoring Guidelines for Science Open-Ended Items* used to develop the item-specific scoring guidelines should be used if any additional item-specific scoring guidelines are created for use within local instructional programs.

Example Multiple-Choice Question Information Table

	Item Info	mation		Option Annotations
	Alignmen	Assig		Brief answer option analysis or rationale
	Answer Key Correct Answer			
Depth of	Depth of Knowledge Assigned DOK			
	<i>p</i> -values			
Α	A B		D	
Percentage of students who selected each option				

Example Open-Ended Item Information Table

Alignment Assigned AAEC Depth of	Knowledge Assigned DOK	Mean Score	
--------------------------------------	------------------------	------------	--

 $^{^2\,\}mathrm{All}\,p\text{-value}$ percentages listed in the item information tables have been rounded.

SCIENCE TEST DIRECTIONS

On the following pages are the Science questions. There are two types of questions.

Multiple-Choice Questions

Some questions will ask you to select an answer from among four choices. These questions will be found in your test booklet.

For the multiple-choice questions:

- Read each question, and choose the best answer.
- Record your choice in the answer booklet.
- Only one of the answers provided is the correct response.

Open-Ended Questions

Other questions will require you to write your response. These questions will be found in your answer booklet.

For the open-ended questions:

- Be sure to read the directions carefully.
- If the question asks you to do two tasks, be sure to complete both tasks.
- If the question asks you to compare, be sure to compare. Also, if the question asks you to explain, describe, or identify, be sure to explain, describe, or identify.

GENERAL DESCRIPTION OF SCORING GUIDELINES FOR SCIENCE OPEN-ENDED ITEMS

2 POINTS

- The response demonstrates a *thorough* understanding of the scientific content, concepts, and procedures required by the task(s).
- The response provides a clear, complete, and correct response as required by the task(s). The response may contain a minor blemish or omission in work or explanation that does not detract from demonstrating a *thorough* understanding.

1 POINT

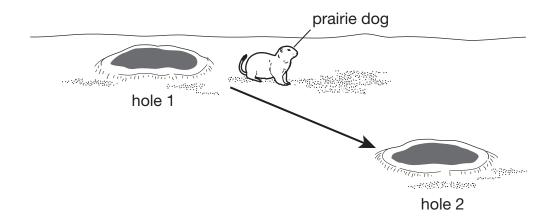
- The response demonstrates a *partial* understanding of the scientific content, concepts, and procedures required by the task(s).
- The response is somewhat correct with *partial* understanding of the required scientific content, concepts, and/or procedures demonstrated and/or explained. The response may contain some work that is incomplete or unclear.

O POINTS

- The response provides *insufficient* evidence to demonstrate any understanding of the scientific content, concepts, and procedures as required by the task(s) for that grade level.
- The response may show only information copied or rephrased from the question or *insufficient* correct information to receive a score of 1.

MULTIPLE-CHOICE QUESTIONS

Use the drawing below to answer question 1.



- **1.** Students are studying how fast a prairie dog can travel from hole 1 to hole 2. Which data should the students observe and record?
 - A. size or depth of the holes
 - B. size and depth of the holes
 - C. time or distance traveled between the holes
 - D. time and distance traveled between the holes

Item Information				Option Annotations
	Alignme	nt S4.A	.1.3.1	A. Studying hole size or depth provides volume data, but studying
	Answer Ke	ey D		speed requires distance and time measurements. B. Studying hole size and depth provides volume data, but
Depth of	Knowledge 2			studying speed requires distance and time measurements.
				C. Studying speed requires both time and distance measurements,
	<i>p</i> -values			not just one. D. Key: Studying speed involves measuring the distance between
A	В	С	D	the holes and the time required to travel that distance.
4%	8%	17%	70%	
	·			

- 2. Which statement best compares the sizes of two bodies of water?
 - A. A lake is larger than a pond.
 - B. A lake is larger than an ocean.
 - C. An ocean is smaller than a bay.
 - D. An ocean is smaller than a pond.

Item Information				Option Annotations
	Alignme	nt S4.	۸.1.3.2	A. Key: A lake is larger than a pond.
	Answer Key A			B. An ocean is larger than a lake. C. An ocean is larger than a bay.
Depth of	Knowled	ge 2		D. An ocean is larger than a pond.
	<i>p</i> -values			
Α	В	С	D	
84%	5%	7%	4%	
			·	

- **3.** Groups of reindeer often travel 3,000 miles during their annual migration across Canada. What is the **most likely** reason the reindeer migrate during the winter months?
 - A. to grow more fur
 - B. to find more food
 - C. to compete with other animals
 - D. to protect young from predators


	Item Inform	ation		Option Annotations
	Alignment	S4.A.	1.3.4	A. Reindeer are unlikely to travel such long distances so that they
	Answer Key	В		can expend more energy to grow fur. B. Key: Reindeer travel extensive distances seeking food sources
Depth of	pth of Knowledge 2			for their groups during winter when food is limited.
				C. Competition makes it more difficult for reindeer to survive, so
	p-values			seeking competition is not a reason for migration. D. Reindeer use defensive behaviors to protect young from
Α	В	С	D	predators rather than migrating thousands of miles.
9%	69%	6%	16%	

- **4.** Many people use electricity from coal-fired power plants. How do these power plants **most likely** affect the environment?
 - A. by improving the quality of drinking-water sources
 - B. by releasing chemicals that can cause air pollution
 - C. by producing plastics that can harm ocean animals
 - D. by removing harmful materials from rivers and streams

	Item Inforn	nation		Option Annotations
	Alignmen	t S4.A.	1.3.5	A. Mining coal for use in coal-fired power plants can reduce, not
	Answer Key	/ В		improve, the quality of drinking-water sources. B. Key: Burning coal in coal-fired power plants results in the
Depth of	f Knowledge	1		release of chemicals into the air, which can cause pollution.
	p-values			C. Coal-fired power plants produce electricity, not plastics.D. Water-treatment plants can remove harmful materials from rivers and streams, but coal-fired plants are not designed for
Α	В	С	this purpose.	
8%	71%	10%	11%	

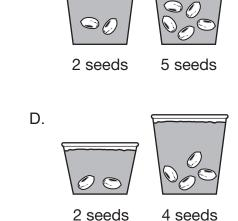
B.

5. A student is investigating seed growth in different light conditions. The student places one container with seeds in sunlight and another container in the dark. The student leaves the containers there for three days. Which experimental setup allows the student to perform a fair test?



4 seeds

4 seeds



Item Information				Option Annotations
	Alignmer	nt S4.A.:	2.1.2	A. This experimental setup shows the seeds in two different-size
,	Answer Ke	y C		containers, adding another variable to the experiment. B. This experimental setup has different numbers of seeds in each
Depth of	Knowledge 2			container, adding another variable to the experiment.
				C. Key: This experimental setup shows equal numbers of seeds in equal-size containers for a fair test.
	p-values			D. This experimental setup shows two different-size containers,
Α	В	С	D	each with a different number of seeds, which adds multiple
15%	9%	67%	9%	variables to the experiment.

Use the data table below to answer question 6.

Plant Growth

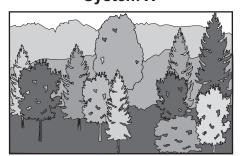
Day	Plant Height (centimeters)
1	1.0
2	1.4
3	2.0
4	3.1
5	4.1
6	5.0
7	5.4
8	?

- 6. How tall will the plant **most likely** be on day 8 if it continues to grow?
 - A. less than 5.6 centimeters
 - B. more than 7.2 centimeters
 - C. between 5.8 and 6.5 centimeters
 - D. between 4.5 and 5.1 centimeters


Item Information				Option Annotations
	Alignmen	t S4.A.:	2.1.3	A. The plant has consistently shown daily growth greater than
	Answer Ke	, C		0.2 cm, suggesting it will be taller than 5.6 cm on day 8.B. The plant has not shown growth greater than 1.1 cm on any
Depth of	f Knowledge	vledge 2		one day, so a single-day increase of 1.8 cm is unlikely.
	p-values			C. Key: Given the growth trends on days 1–7, it is likely the plant will grow between 0.4 and 1.1 cm in a single day.D. This range suggests the plant has shrunk, which is unlikely.
Α	В	С	D	b. This range suggests the plant has shrunk, which is unlikely.
8%	6%	79%	6%	

Use the drawings below to answer question 7.

System X



System Y



- 7. Which statement **best** describes the two systems?
 - A. Both systems are natural.
 - B. Both systems are human-made.
 - C. System X is human-made, and System Y is natural.
 - D. System X is natural, and System Y is human-made.

	Item Inforn	nation		Option Annotations
	Alignmen	t S4.A.	3.1.1	A. System X is natural, but System Y is human-made.
	Answer Key	, D		B. System Y is human-made, but System X is natural. C. System X is natural, and System Y is human-made.
Depth of	Knowledge	1		D. Key: System X is natural, and System Y is human-made.
	p-values			
Α	В	С	D	
4%	4%	6%	86%	

Use the information below to answer question 8.

Steps to Model the Water Cycle

- 1. Place some soil in a plastic cup.
- 2. Put an ice cube on top of the soil.
- 3. Cover the top of the cup with plastic.
- 4. 7
- **8.** A student models the water cycle by following the steps listed above. Which step would **most likely** come next?
 - A. Turn the cup upside down.
 - B. Sprinkle water on the plastic.
 - C. Put the cup in a sunny location.
 - D. Place the cup in a bowl of water.

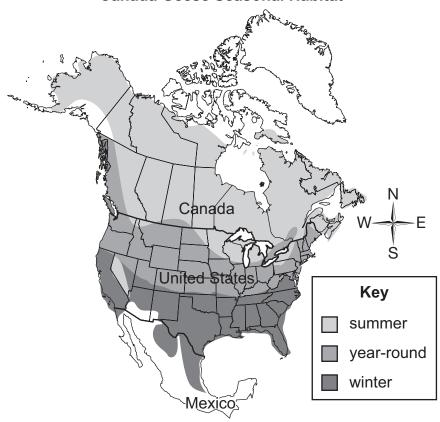
	Item Inform	nation		Option Annotations
	Alignment S4.A.3.2.2			A. Turning the cup upside down buries the ice cube, which is not a
	Answer Key			step in the water cycle. B. Sprinkling water on the plastic will not affect the contents in the
Depth of	Depth of Knowledge			cup, so it is not the next step.
	<i>p</i> -valu	es		 Key: Placing the cup in a sunny location will cause the ice to melt, modeling infiltration of water into soil and evaporation into
				the air within the cup.
Α	В	С	D	D. Placing the cup in a bowl of water will not affect the contents in
9%	% 11% 73% <i>7</i>		7%	the cup, so it is not the next step.

- **9.** Which trait would a mouse **most likely** inherit from its parents?
 - A. a scar on its foot
 - B. the color of its fur
 - C. the habitat where it lives
 - D. a favorite food it likes to eat

	Item Inform	mation		Option Annotations
	Alignmen	t S4.B.	2.2.1	A. A scar is a trait that occurs during a mouse's lifetime, so it is not
	Answer Key			genetic nor can it be passed from parents to offspring. B. Key: Fur color is a genetic trait that is passed from parents to
Depth of	Depth of Knowledge 1			offspring.
				C. An organism selects its habitat during its lifetime, so this is a life trait that is neither genetic nor inherited.D. Food preference is a behavioral trait, not a genetic trait; only
	<i>p</i> -valu	es		
Α	В	С	D	genetic traits can be inherited.
6%	62% 20% 12%		12%	
			•	

Use the map below to answer question 10.

Canada Geese Seasonal Habitat

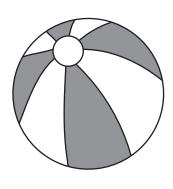


- **10.** In winter, Canada geese migrate from Canada to the United States and Mexico. Which change occurs in Canada during winter that causes the geese to fly south?
 - A. Sunrise occurs earlier in the day.
 - B. There is less food available to eat.
 - C. There are more animals that eat geese.
 - D. Snow makes it hard for the geese to see.

	Item Info	mation		Option Annotations
	Alignme	nt S4.B.	3.2.3	A. In winter, sunrise does occur earlier each day, but low
	Answer Key			temperatures and limited food cause geese to migrate south. B. Key: Low temperatures and limited hours of sunlight limit plant
Depth of	Depth of Knowledge			growth in winter—causing geese to migrate south.
	p-val	ues		C. Predators may also move south in Canada and threaten geese, but limited food resources cause geese to migrate.D. Snow makes it difficult for geese to locate food.
Α	В	С	D	D. Show makes it dimedit for geese to locate rood.
12%	6 60% 8% 1		19%	

Use the drawing below to answer question 11.

Three Objects







11. A student placed three objects into a group based on a physical characteristic. Which other object also belongs in this group?

A.



В.



C.



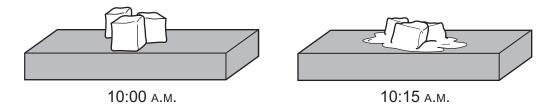
D.



Item I	nformati	ion		Option Annotations
Align	ment S	S4.C.1	.1.2	A. All the objects shown are spherical, but the bat has a cylindrical
Answe	r Key	D		shape. B. All the objects shown appear smooth, but the crumpled paper appears rough.
Depth of Know	Depth of Knowledge 2			
	•			C. All the objects shown have a constant shape, but the jump rope is a string and its shape can change.
p-	values			
A B		C	D	 Key: The ball shown is spherical and shares the same shape as the objects shown.
5% 2%	39	%	89%	
	•			

Use the drawings below to answer question 12.

Ice Cubes Melting

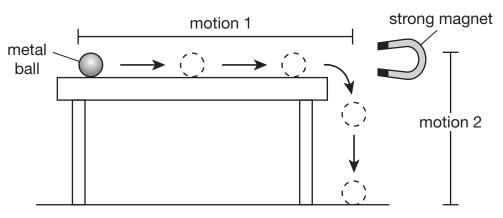


- 12. Which statement best explains why the ice cubes begin to melt?
 - A. Heat energy is flowing from the air to the ice cubes.
 - B. Light energy is flowing from the air to the ice cubes.
 - C. Electrical energy is flowing from the ice cubes to the air.
 - D. Chemical energy is flowing from the ice cubes to the air.

Item Information					Option Annotations
	Alignme	ent S4	.C.2	.1.2	A. Key: The ice cubes are taking in heat energy from the air, which
	Answer Key		А		causes the ice cubes to change from a solid to a liquid. B. Heat energy is needed to cause a phase change in ice; light
Depth of	Depth of Knowledge 2				energy is a different form of energy than heat. C. To change from a solid to a liquid, ice must take in heat
	p-val	ues			energy—not lose electrical energy to the air. D. To change from a solid to a liquid, ice must take in heat
Α	В	С		D	energy—not lose chemical energy to the air.
83%	9%	4%	4% 4%		
		•			

Use the drawing below to answer question 13.

Motions of a Metal Ball



- **13.** Which statement **best** describes the motions of the metal ball?
 - A. Both motions are caused by gravity.
 - B. Both motions are caused by the magnet.
 - C. Motion 1 is caused by the magnet, and motion 2 is caused by gravity.
 - D. Motion 1 is caused by gravity, and motion 2 is caused by the magnet.

	Item Infor	mation		Option Annotations
	Alignme	nt S4.C	3.1.1	A. Only motion 2 is caused by gravity.
	Answer Key			B. Only motion 1 is caused by the magnet. C. Key: Motion 1 is caused by the attractive force of the magnet,
Depth of	Depth of Knowledge 2			and motion 2 is caused by the force of gravity.
				D. Motion 1 is caused by the attractive force of the magnet, and motion 2 is caused by the force of gravity.
	<i>p</i> -valu	ues		
Α	В	С	D	
10%	14% 62% 14%		14%	
			_	

- 14. A student observes a handful of soil. Which statement best describes the soil?
 - A. It is made of large rock pieces and living organisms.
 - B. It is made from rock that was carried to the shore by waves.
 - C. It is made of small rock pieces and decomposed organisms.
 - D. It is made from hardened lava that formed from a volcanic eruption.

	Item Infor	mation		Option Annotations
	Alignme	nt S4.D	.1.1.3	A. Soil may include rock pieces, but living organisms are not part
	Answer Key			of soil. B. Rock carried to shore by waves is not soil because soil includes
Depth of	Depth of Knowledge			matter from organisms that were once living.
		•		C. Key: Soil is composed of small pieces of rock and decomposed matter from organisms that were once alive.D. Hardened lava is rock, not soil, because it lacks matter from
	<i>p</i> -valu	ıes		
Α	В	С	D	organisms that were once alive.
14%	10%	66%	10%	

15. How is an ocean **best** described?

- A. a body of salt water on Earth's surface that is frozen
- B. a body of fresh water that moves from high to low elevations
- C. a body of salt water that covers a large part of Earth's surface
- D. a body of fresh water that is underground and used for drinking

	Item Infor	mation		Option Annotations
	Alignme	nt S4.D.	1.3.1	A. Oceans are bodies of salt water, but they are not frozen.
	Answer Key			B. Rivers are characterized as bodies of fresh water that move from areas of high elevation to low elevation.
Depth of	Depth of Knowledge 1			C. Key: Oceans are large bodies of salt water that cover over 70%
				of Earth's surface. D. Groundwater is characterized as fresh water stored underground in aquifers and can be used for drinking.
	<i>p</i> -valu	ies		
Α	В	С	D	underground in aquitiers and can be used for drinking.
4%	8%	84%	4%	
			_	

19

- 16. Which statement best describes the Sun-Earth-Moon system?
 - A. Earth orbits both the Sun and the Moon.
 - B. Earth orbits the Moon, and the Sun orbits Earth.
 - C. The Moon orbits Earth, and Earth orbits the Sun.
 - D. The Sun orbits Earth, and the Moon orbits the Sun.

	Item Inform	ation		Option Annotations
	Alignment	S4.D.	3.1.1	A. Earth orbits the Sun, but the Moon orbits Earth.
	Answer Key			B. The Moon orbits Earth, and Earth orbits the Sun. C. Key: The Moon orbits Earth, and Earth orbits the Sun.
Depth of	Depth of Knowledge			D. Earth orbits the Sun, and the Moon orbits Earth.
	p-value	s		
Α	В	С	D	
17%	10%	61%	11%	
			_	

OPEN-ENDED ITEM

17. In the morning, a student eats cereal for breakfast and throws away the empty cardboard cereal box. The student then rides in a bus to school.

Part A:	Explain how one of the student's morning activities may have a negative effect on the environment.
Part B:	Describe an activity that could replace one of the student's morning activities and reduce a negative effect on the environment.

SCORING GUIDE

#17 ITEM INFORMATION

Alignment	S4.A.1.3.5	Depth of Knowledge	2	Mean Score	1.22
-----------	------------	--------------------	---	------------	------

ITEM-SPECIFIC SCORING GUIDELINE

Score	Description
2	The response demonstrates a <i>thorough</i> understanding of how everyday human activities (e.g., solid waste production, food production and consumption, transportation, water consumption, energy production and use) may change the environment by • explaining how one of the student's morning activities may have a negative effect on the environment AND • describing an activity that could replace one of the student's morning activities and reduce a negative effect on the environment.
	The response is clear, complete, and correct. The response demonstrates a partial understanding of how everyday human activities
	(e.g., solid waste production, food production and consumption, transportation, water consumption, energy production and use) may change the environment by
1	 explaining how one of the student's morning activities may have a negative effect on the environment
	 OR describing an activity that could replace one of the student's morning activities and reduce a negative effect on the environment.
	The response may contain some work that is incomplete or unclear.
0	The response provides <i>insufficient</i> evidence to demonstrate any understanding of the concept being tested.

Note: No deductions should be taken for misspelled words or grammatical errors.

Responses that will receive credit (responses are not limited to these examples):

Part A (1 point):

- Throwing away cardboard cereal box
 - o takes up space in landfills.
 - o adds to air pollution if it is burned.
 - o causes more natural resources to be used to make new cardboard.

OR

- Riding the bus
 - o adds to air pollution.
 - o requires the use of fossil fuels (nonrenewable resources).

Part B (1 point):

- The student could recycle (or reuse) the cereal box, which conserves natural resources.
- The student could compost the cereal box to keep it out of a landfill.
- The student could choose a food with less packaging.
- The student could walk (or ride a bike) to school, which produces less pollution.

STUDENT RESPONSE

RESPONSE SCORE: 2 POINTS

17. In the morning, a student eats cereal for breakfast and throws away the empty cardboard cereal box. The student then rides in a bus to school.

Part A: Explain how one of the student's morning activities may have a negative effect on the environment.

the activity that is negative is riding the bus. it is negative because the gas from the bus is pouluting the air.

Part B: Describe an activity that could replace one of the student's morning activities and reduce a negative effect on the environment.

the activity that could be replaced is ridding the bus, it could be replaced by either Walking, running, jogging, or bike riding

The response demonstrates a *thorough* understanding of how everyday human activities may change the environment by correctly completing both tasks. The response explains how one of the student's morning activities may have a negative effect on the environment (*"riding the bus... because the gas from the bus is pouluting the air"*) and correctly describes an activity that could replace one of the student's morning activities and reduce a negative effect on the environment (*"replaced is ridding the bus... by either walking, running, jogging, or bike riding"*). Any of these given activities would earn credit by themselves. The response is clear, complete, and correct.

STUDENT RESPONSE

RESPONSE SCORE: 1 POINT

17. In the morning, a student eats cereal for breakfast and throws away the empty cardboard cereal box. The student then rides in a bus to school.

Part A: Explain how one of the student's morning activities may have a negative effect on the environment.

He put the cradboard box in the trash can.

Part B: Describe an activity that could replace one of the student's morning activities and reduce a negative effect on the environment.

He could put the cereal box in a recyleing bin.

The response demonstrates a *partial* understanding of how everyday human activities may change the environment by correctly completing one of the tasks. The response identifies an activity ("He put the cradboard box in the trash can."), but fails to explain how the activity may have a negative effect on the environment, so no credit is earned. The response correctly describes an activity that could replace one of the student's morning activities and reduce a negative effect on the environment ("put the cereal box in a recyleing bin"). The response contains some work that is incomplete or unclear.

STUDENT RESPONSE

RESPONSE SCORE: 0 POINTS

17. In the morning, a student eats cereal for breakfast and throws away the empty cardboard cereal box. The student then rides in a bus to school.

Part A: Explain how one of the student's morning activities may have a negative effect on the environment. if affects him becase he
did not brosh teeth.

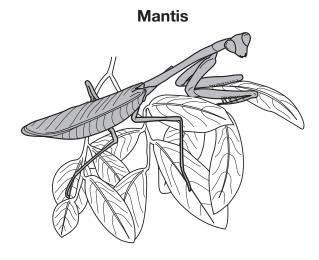
Part B: Describe an activity that could replace one of the student's morning activities and reduce a negative effect on the environment.

Ne ate a real good breckfest and rod the bus.

The response provides *insufficient* evidence to demonstrate any understanding of how everyday human activities may change the environment. The response ("he did not brosh teeth") does not explain how the activities given in the prompt may have a negative effect on the environment, so no credit is earned. Additionally, the response does not describe an activity that could replace one of the student's morning activities and reduce a negative effect on the environment. The sentence "he ate a real good breckfest and rod the bus" describes his current activities and does not receive any credit.

OPEN-ENDED ITEM

Use the drawing below to answer question 18.



18. A mantis is a green insect that can grow up to 6 inches in length. It is a predator that can move very quickly. Also, it has excellent vision. A mantis can turn its head from side to side, unlike most other insects.

Part A: Identify two adaptations that help a mantis survive in its environment.

Adaptation 1: ______

Adaptation 2: _____

Part B: Describe how a mantis uses one of the two adaptations listed in Part A to survive in its environment.

SCORING GUIDE

#18 ITEM INFORMATION

Alignment	S4.B.2.1.2	Depth of Knowledge	2	Mean Score	1.49
-----------	------------	--------------------	---	------------	------

ITEM-SPECIFIC SCORING GUIDELINE

Score	Description
2	The response demonstrates a <i>thorough</i> understanding of how specific adaptations can help a living organism survive (e.g., protective coloration, mimicry, leaf sizes and shapes, ability to catch or retain water) by • identifying two adaptations that help a mantis survive in its environment AND • describing how a mantis uses one of the two adaptations listed in Part A to survive in its environment. The response is clear, complete, and correct.
1	The response demonstrates a partial understanding of how specific adaptations can help a living organism survive (e.g., protective coloration, mimicry, leaf sizes and shapes, ability to catch or retain water) by • identifying two adaptations that help a mantis survive in its environment OR • describing how a mantis uses an adaptation listed in Part A to survive in its environment. The response may contain some work that is incomplete or unclear.
0	The response provides <i>insufficient</i> evidence to demonstrate any understanding of the concept being tested.

Note: No deductions should be taken for misspelled words or grammatical errors.

Responses that will receive credit (responses are not limited to these examples):

Part A (1 point for identifying two bullet points):

- leaf-shaped body
- large eyes/excellent vision
- six long legs
- green coloration
- · ability to turn its head from side to side
- ability to move quickly
- long body length

Part B (1 point):

- The mantis is better at finding and/or catching prey because of
 - its ability to move quickly.
 - its large eyes/excellent vision.
 - o its ability to turn its head from side to side.
 - its long legs/long body length.
 - its ability to blend into its environment (green coloration, leaf-shaped body).

OR

- The mantis is less likely to be preyed upon by other organisms because of
 - its large size.
 - its ability to blend into its environment (green coloration, leaf-shaped body).
 - its ability to move quickly.
 - its ability to spot predators.

OR

- The mantis is likely to escape danger because of
 - its ability to move quickly.
 - its excellent vision.
 - o its ability to see in many directions.

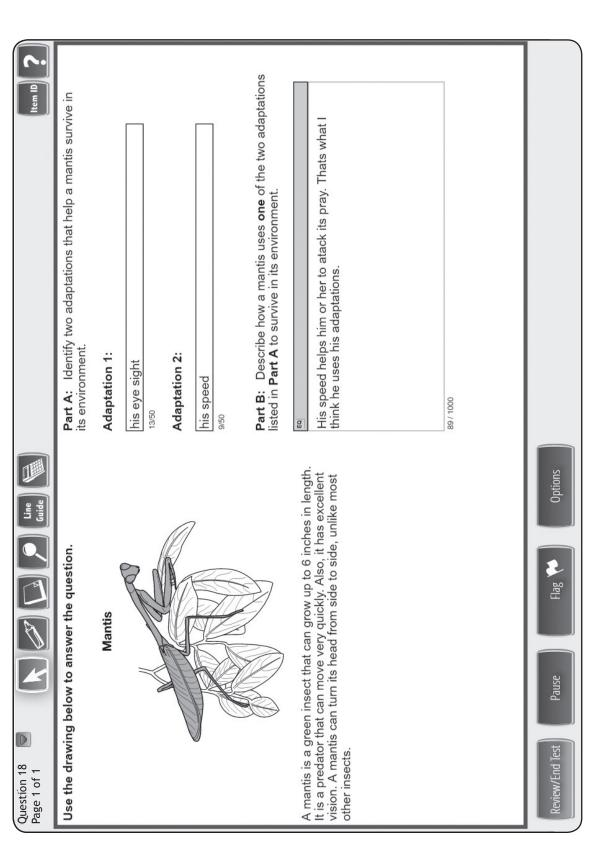
(Note: Information in parentheses is not necessary to receive full credit for Part A or Part B.)

STUDENT RESPONSE

RESPONSE SCORE: 2 POINTS



PARTS A AND B



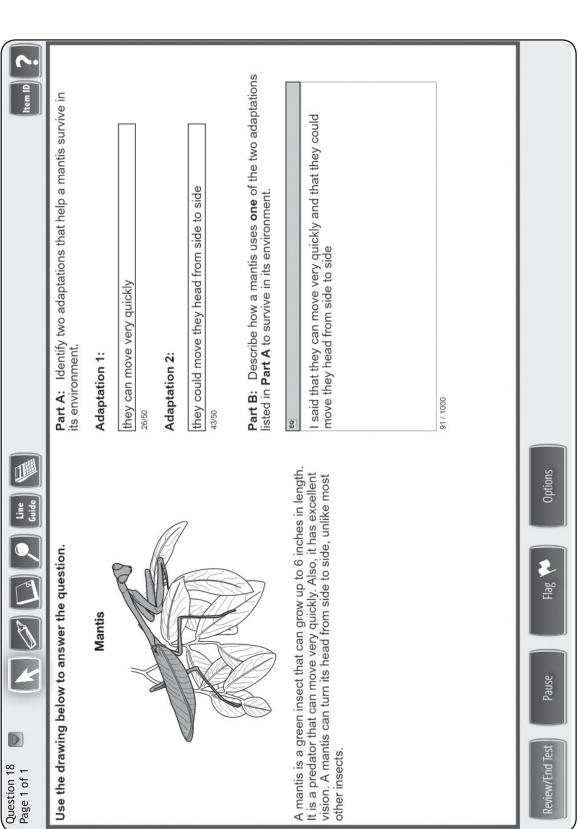
completing both tasks. The response identifies two adaptations that help a mantis survive in its environment (*"his eye sight, his speed"*) and describes how a mantis uses one of the adaptations listed in Part A to survive in its environment ("speed helps him or her to atack its pray"). The response demonstrates a *thorough* understanding of how specific adaptations can help a living organism survive by correctly The response is clear, complete, and correct.

STUDENT RESPONSE

RESPONSE SCORE: 1 POINT



PARTS A AND B



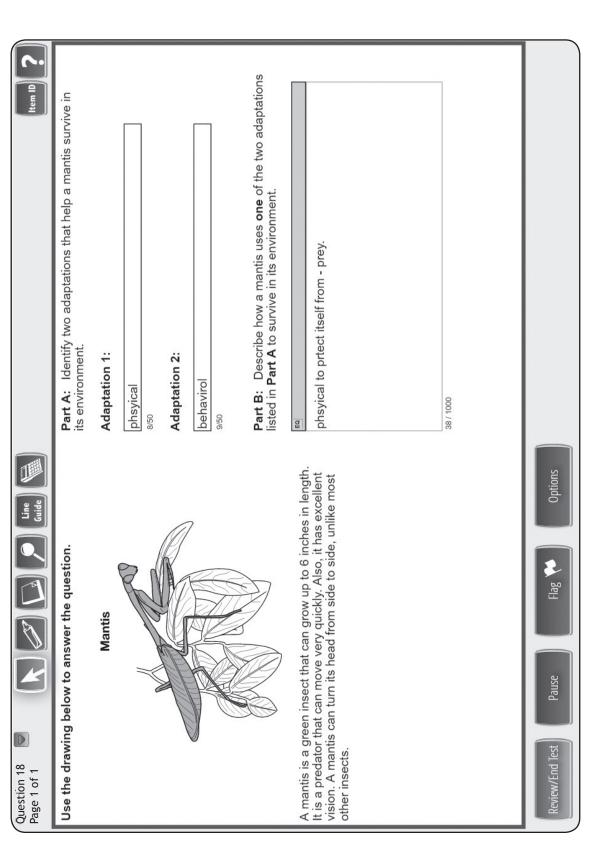
one task. The response identifies two adaptations that help a mantis survive in its environment ("move very quickly, move they head from side The response demonstrates a partial understanding of how specific adaptations can help a living organism survive by correctly completing to side") but fails to describe how a mantis uses one of the adaptations listed in Part A to survive in its environment. The response contains some work that is incomplete or unclear.

STUDENT RESPONSE

RESPONSE SCORE: 0 POINTS



PARTS A AND B



survive. The response ("phsyical," "behavirol") is not specific enough to identify the adaptations that help a mantis survive in its environment. No credit is earned in Part B because no specific adaptation is given in Part A to indicate which adaptation is being used to help the mantis The response provides insufficient evidence to demonstrate any understanding of how specific adaptations can help a living organism "prtect itself from - prey."

SAMPLE ITEM SUMMARY

MULTIPLE-CHOICE

Sample			Depth of	<i>p</i> -values			
Number .	Alignment	Answer Key	Knowledge	Α	В	С	D
1	S4.A.1.3.1	D	2	4%	8%	17%	70%
2	S4.A.1.3.2	А	2	84%	5%	7%	4%
3	S4.A.1.3.4	В	2	9%	69%	6%	16%
4	S4.A.1.3.5	В	1	8%	71%	10%	11%
5	S4.A.2.1.2	С	2	15%	9%	67%	9%
6	S4.A.2.1.3	С	2	8%	6%	79%	6%
7	S4.A.3.1.1	D	1	4%	4%	6%	86%
8	S4.A.3.2.2	С	3	9%	11%	73%	7%
9	S4.B.2.2.1	В	1	6%	62%	20%	12%
10	S4.B.3.2.3	В	2	12%	60%	8%	19%
11	S4.C.1.1.2	D	2	5%	2%	3%	89%
12	S4.C.2.1.2	А	2	83%	9%	4%	4%
13	S4.C.3.1.1	С	2	10%	14%	62%	14%
14	S4.D.1.1.3	С	2	14%	10%	66%	10%
15	S4.D.1.3.1	С	1	4%	8%	84%	4%
16	S4.D.3.1.1	С	2	17%	10%	61%	11%

OPEN-ENDED

Sample Number	Alignment	Points	Depth of Knowledge	Mean Score
17	S4.A.1.3.5	2	2	1.22
18	S4.B.2.1.2	2	2	1.49

THIS PAGE IS INTENTIONALLY BLANK.

THIS PAGE IS INTENTIONALLY BLANK.

PSSA Grade 4 Science Item and Scoring Sampler

Copyright © 2016 by the Pennsylvania Department of Education. The materials contained in this publication may be duplicated by Pennsylvania educators for local classroom use. This permission does not extend to the duplication of materials for commercial use.